

#### Structure + Install

# \$21k

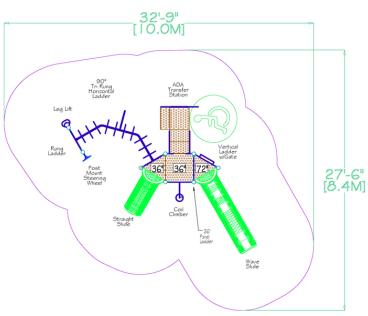
#### **Structure 1:**

PS3-70445

Ages 5-12 Years

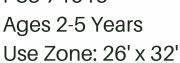






### Structure 2:

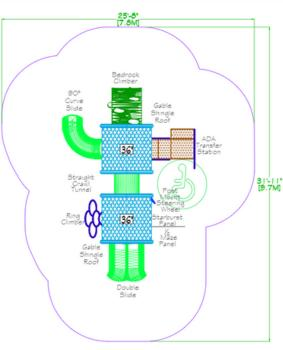
PS3-71615 Ages 2-5 Years











Structure with **EFWMulch** \$31,500

Structure, Mulch, Swing (\$12000) \$43,500

All + Umbrella Shade & Bench (\$8000) \$51,500

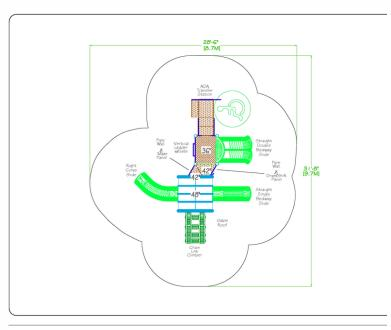
25k

### Structure 3:

PS3-71601 Ages 2-12 Years Use Zone: 27' x 33'







Structure with EFWMulch \$33,500

Structure, Mulch, Swing (\$12000) \$45,500

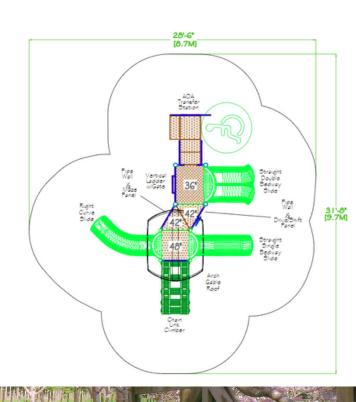
All + Umbrella Shade

& Bench (\$8000)

\$53,500







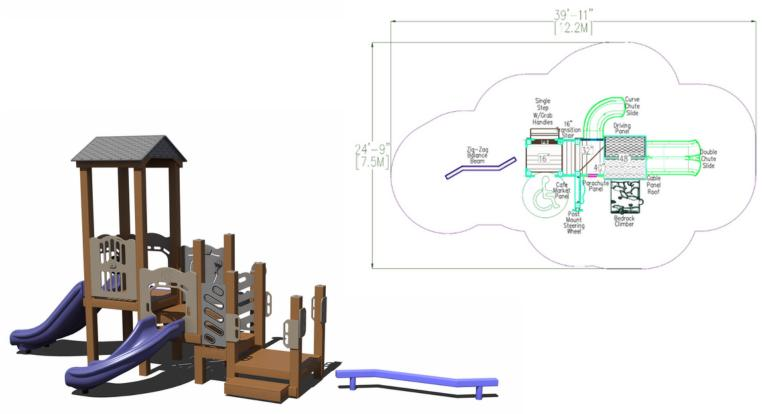
Structure with EFWMulch \$33,500

Structure, Mulch, Swing (\$12000) \$45,500 All + Umbrella Shade

<u>& Bench (\$8000)</u>

\$53,500





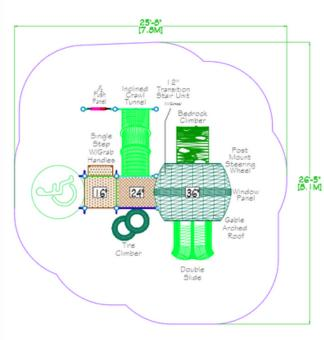
Structure with EFWMulch \$34,000

Structure, Mulch, Swing (\$12000) \$46,000 All + Umbrella Shade
<u>& Bench (\$8000)</u>
\$54,000

#### Structure + Install



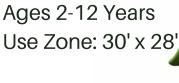




Structure with EFWMulch \$34,000

Structure, Mulch, Swing (\$12000) \$46,000 All + Umbrella Shade
<u>& Bench (\$8000)</u>
\$54,000

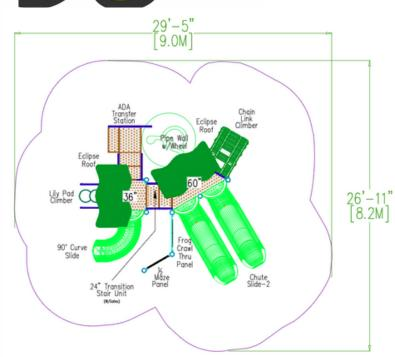




PS3-71308







Structure with EFWMulch \$40,500

Structure, Mulch, Swing (\$12000) \$52,500 All + Umbrella Shade

& Bench (\$8000)

\$60,500

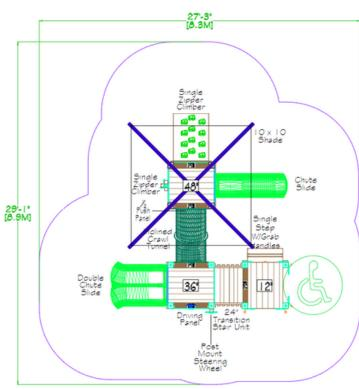
### **Structure 8:**



GFP-30093 Ages 2-5 Years Use Zone: 28' x 30'







Structure with **EFWMulch** \$40,000

Structure, Mulch, Swing (\$12000) \$52,000

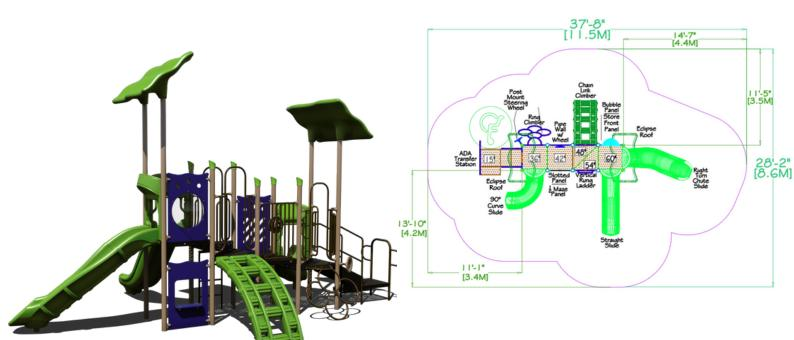
All + Umbrella Shade & Bench (\$8000) \$60,000





PS3-71492





Structure with **EFWMulch** \$43,000

Structure, Mulch, Swing (\$12000) \$55,000

All + Umbrella Shade & Bench (\$8000) \$63,000

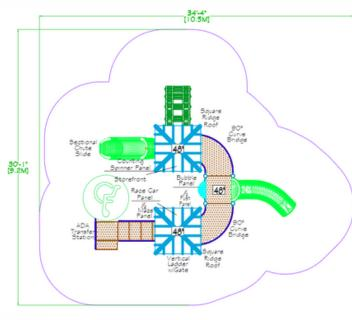
## Structure 10:

PS3-71314 Ages 2-5 Years

Use Zone: 35' x 31'







Structure with EFWMulch \$45,000

Structure, Mulch, Swing (\$12000) \$57,000 All + Umbrella Shade

& Bench (\$8000)

\$65,000

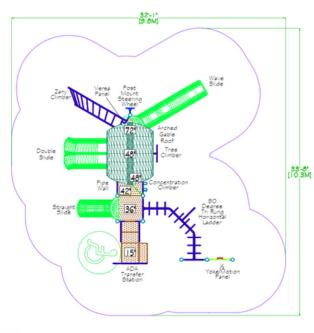
36k



PS3-71298 Ages 5-12 Years Use Zone: 33' x 34'







#### **Structure 12:**

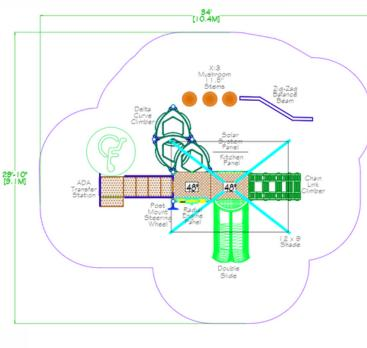
38k

PS3-71609

Ages 2-12 Years Use Zone: 34' x 30'







Structure with **EFWMulch** \$47,000

Structure, Mulch, Swing (\$12000) \$59,000

All + Umbrella Shade & Bench (\$8000) \$67,000

Structure 13:

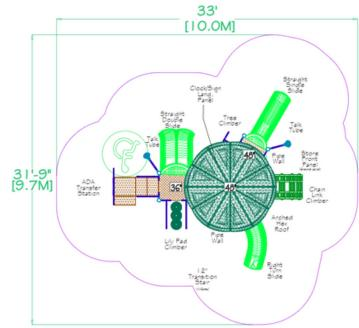
39.5k

PS3-70573

Use Zone: 33' x 32'







Structure with **EFWMulch** \$48,500

Structure, Mulch, Swing (\$12000) \$60,500

All + Umbrella Shade & Bench (\$8000) \$68,500

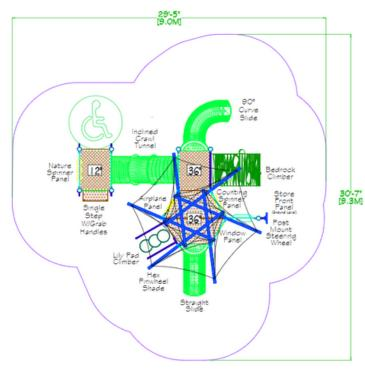


Structure with EFWMulch \$49,000

Structure, Mulch, Swing (\$12000) \$61,000 All + Umbrella Shade
<u>& Bench (\$8000)</u>
\$69,000







Structure with EFWMulch \$49,000

Structure, Mulch, Swing (\$12000) \$61,000 All + Umbrella Shade

& Bench (\$8000)

\$69,000



Structure with EFWMulch \$51,500

Structure, Mulch, Swing (\$12000) \$63,500 All + Umbrella Shade

<u>& Bench (\$8000)</u>

\$71,500

#### **Structure 17:**

42k

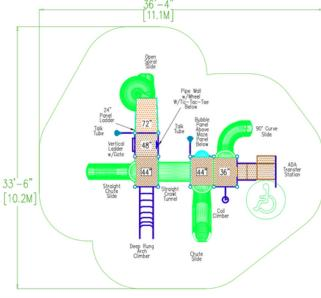
PS3-33669-1

Ages 5-12 Years

Use Zone: 34' x 37'







Structure with **EFWMulch** \$52,500

Structure, Mulch, Swing (\$12000) \$64,500

All + Umbrella Shade & Bench (\$8000) \$72,500

#### Structure 18:

47k

PS3-71466

Ages 5-12 Years

Use Zone: 34' x 53'



34'-6' [10.5M]



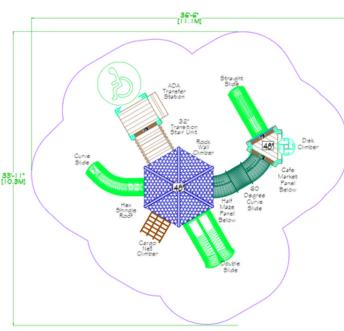
Structure with **EFWMulch** \$60,500

Structure, Mulch, Swing (\$12000) \$72,500

All + Umbrella Shade & Bench (\$8000) \$80,500







Structure with EFWMulch \$59,000

Structure, Mulch, Swing (\$12000) \$71,000 All + Umbrella Shade

& Bench (\$8000)

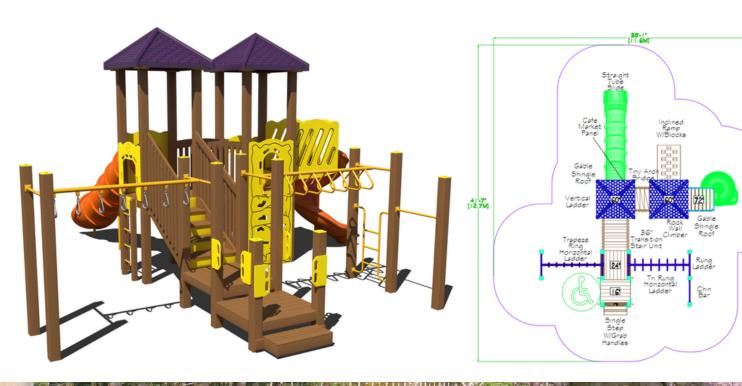
\$79,000











Structure with EFWMulch \$61,000

Structure, Mulch, Swing (\$12000) \$73,000 All + Umbrella Shade

& Bench (\$8000)

\$81,000



Structure with EFWMulch \$62,000

Structure, Mulch, Swing (\$12000) \$74,000 All + Umbrella Shade

& Bench (\$8000)

\$82,000



Structure with EFWMulch \$67,000

Structure, Mulch, Swing (\$12000) \$79,000

All + Umbrella Shade

& Bench (\$8000)

\$87,000

Structure 24:







Structure with EFWMulch \$68,000

Structure, Mulch, Swing (\$12000) \$80,000 All + Umbrella Shade
& Bench (\$8000)
\$88,000

#### **Structure 25:**

GFP-30125

Ages 5-12 Years

Use Zone: 44' x 43'





Structure with **EFWMulch** \$69,500

Structure, Mulch, Swing (\$12000) \$81,500

All + Umbrella Shade & Bench (\$8000) \$89,500

#### Structure 26:

66k

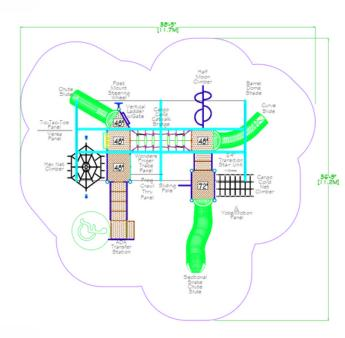
PS3-71613

Ages 5-12 Years

Use Zone: 39' x 37'



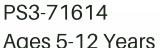




78k

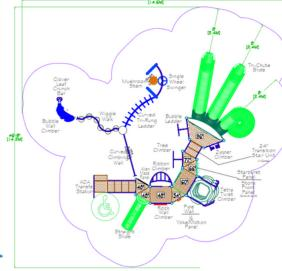
#### Structure 27:

iluciule 27.









Structure with EFWMulch \$95,000

Structure, Mulch, Swing (\$12000) \$107,000 All + Umbrella Shade

& Bench (\$8000)

\$115,000

## **BONUSES:**



SQUARE UMBRELLA SHADE

16' X 16' X 8'

MODEL #:
SUIGLIGE (With Glide Elbows)

PART DESCRIPTION	QTY.
Ø5.5" Column - Embedded	1
Ø5.5" Crown - With Four Sockets	1
Ø3.5" Rafter - Swaged With Bracket	4
Strut - Rigid Fixed	4
Fabric - With Cable Insert	- 1
	Ø5.5" Column - Embedded Ø5.5" Crown - With Four Sockets Ø3.5" Rafter - Swaged With Bracket Strut - Rigid Fixed



